# Scottish wooden thimbles

Catriona Bell – Fiona Danby – Leslie Lamb – Andrew Langford – Heather McLean Eileen Palmer – Ron Palmer – Christine Philp – Norley Swanson – Trevor Warrington

Scotland's thimbles are dear to my heart so this is my contribution for ensuring these wooden thimbles do not disappear from collectors' memories.

Having compiled an earlier topic on Scotland's Innes Mitchell's thimbles, I am aware that rarely are these thimbles signed (for sale thru The Thimble Guild in the 1980s) – with the exception of Heather McLean.

You may now be able to recognise the artist by the shape of thimble they used – even when there is no signature.

For other Scottish thimble topics see:
Carol Edwards of Coll Pottery and Horizon China thimbles
Highland China thimbles 1977-1986
Innes Mitchell's pyrographed wooden thimbles
Nenthorn Studios thimbles (Scotland) 1985-1986

#### Catriona Bell - Edinburgh 1995

Whilst Catriona was studying at Art College in Edinburgh in 1995, she found time to practice what she was being taught and created these sycamore thimbles for The Thimble Guild. She pyrographed them, then handpainted her thimbles, where required. The apexes are flat and sometimes handpainted.

These eight designs were the only ones she created for the Guild, which were produced between July and December 1995.

Catriona went on to become a Scottish artist

I don't know if these thimbles were marked or signed.



#### Fiona Danby - Rowancraft 1984-1985

Fiona's hand-enamelled discs are set into the apex of rosewood thimbles. The wooden thimbles have four incised rings and there is a defined rim.

Fiona's thimbles were available thru The Thimble Guild catalogues in 1984-1985. Her thimbles are unsigned.

Each flower thimble was limited to **500** pieces.

Danby only works in enamel, so these are two examples of her hand-enamelled or handpainted brooches, (one being boxed with her label inside). Once the brooches are separated from the box or card, there are no other marks to identify them as Danby's.







#### Leslie Lamb - Ross-shire (Scottish Highlands) 1984-1986

Once you have seen one of Lamb's handpainted bird thimbles, you will recognise them instantly. The birds are playful and quirky, even seemingly foreshortened, with a dominant eye. They are usually painted on sycamore thimbles. They were limited to **1000** copies of each. No signature or name of the bird.

His thimbles were available through The Thimble Guild catalogues between 1984-1986.

I have seen examples of his handpainted birds on china thimbles.



goldfinch



#### Andrew Langford - Langford Woodcrafts, Ayrshire 1995-1998, 2006-2009

Initially Langford, a woodworker, created thimble racks for TTG for a long period. He then tried his hand at turning thimbles - he made a very small output. He also created polyester, acrylic and resin thimbles.

see also: Eileen Palmer as Langford made thimble blanks for her use



signs of zodiac set thimbles of padauk with handcut affixed brass symbols pine wooden rack TTG June 1995



thimble-shaped racks in various timbers



10-shelved red baize-lined thimble case to hold 150 thimbles acrylic door
TTG April 2005



acrylic dome thimble rack to hold 32 thimbles
TTG April 2005

#### Heather McLean - Balandra Crafts 1984-1988

McLean is the most prolific of this batch of Scottish artists, working in pyrography (or pokerwork) on pale sycamore wood. The miniature images wrapped around the thimbles are executed in wonderful detail – imagine the effort of creating each scene around the thimble, adding the lettering, the signature and the limited number – all with a hot poker stylus. Being handpainted no two thimbles will be identical.

She produced sets of numbered thimbles issued by The Thimble Guild between 1984-1988. The apex is flat and the majority of her sets have marked sloping sides. They are lettered on the apex.

Her thimbles are signed in pyrography with the thimble set number alongside.



The thimbles are in the alphabetic order of the lettering on the apex.

#### Language of flowers - limited to 175

This set is different: by 1988 she had added colour to her pyrography. Each thimble is placed on a lettered plinth, with the meaning lettered on the bed of the plinth in a mini glass dome.





no photo  BRAMBLE REMORSE PLEASE FORGIVE ME - I	no photo  BUTTERCUP RADIANCE YOUR SPLENDOUR IS LIKE	CANTERBURY BELLS FAITHFULNESS I TRULY LOVE YOU	CLARKIA PLEASURE YOUR COMPANY DELIGHTS
WAS TOO HASTY	THE SUN	I IKULI LUVE IUU	ME ME
no photo	no photo		no photo
DAISY	FORGET-ME-NOT	NASTURTIUM	PANSY
INNOCENCE THE PURITY OF CHILDHOOD	EVERLASTING MEMORY NEVER FORGET ME	PATRIOTISM I LOVE MY PLACE OF BIRTH	THOUGHT YOU ARE EVER ON MY MIND
no photo	no photo	no photo	no photo
PETUNIA HOPE NEVER DESPAIR. HOLD ON	POPPY EXTRAVAGANCE SPOIL YOURSELF – ENJOY LIFE	ROSE AND TWO BUDS SECRET LOVE WE SHARE A SECRET LOVE	VERVAIN ENCHANTMENT YOU HAVE BEWITCHED ME

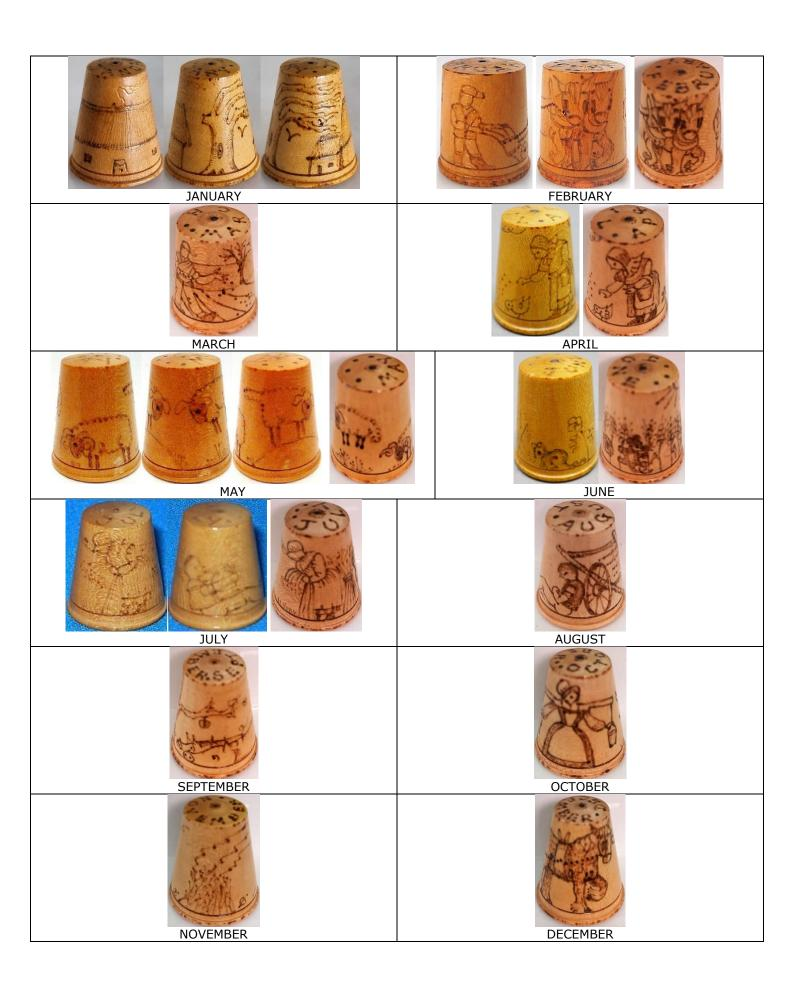
## Sunset Song - limited to 250



The set name was chosen for the scenes of farming throughout the year thimbles: from the Victorian novel of that name by Lewis Grassic Gibbon. The month is lettered on the apex

The accompanying box (if the whole set was purchased) is signed on the front. The thimbles are arranged on the stepped channel set in the lower section of the box Sunset Song.

The box measures 130mm by 55mm.



### Victorian children's street games - limited to 300

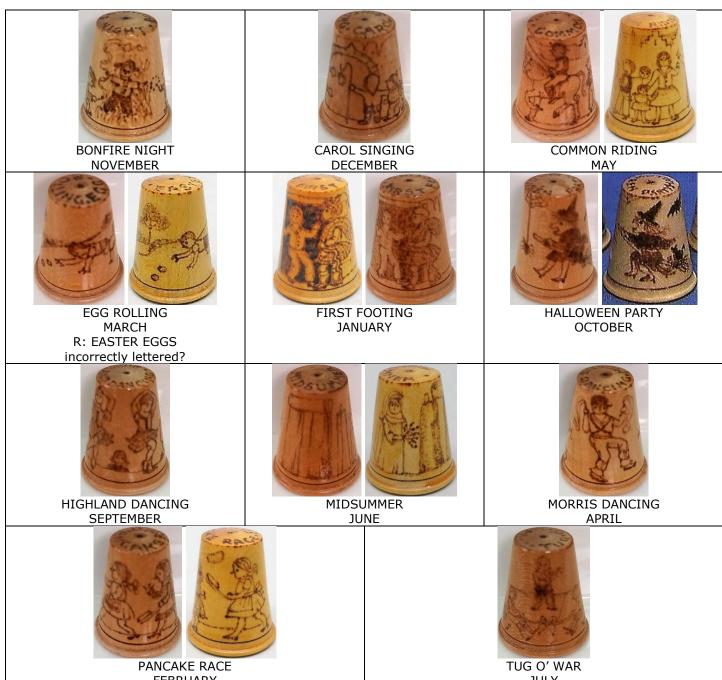


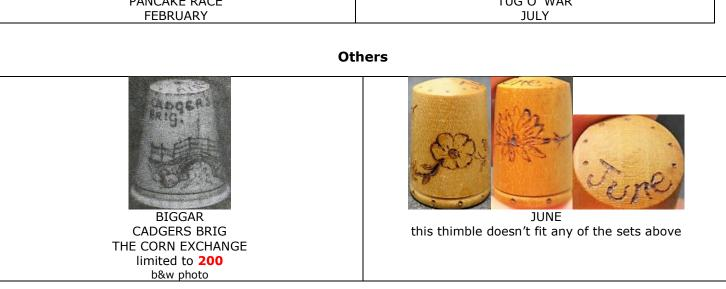
Village customs - limited to 300

This set has additional lettering to the activity described on the apex: lettered inside is the full name of the month in which that custom takes place.











**BOUND FOR BOTANY BAY** 


Only one set created for Barbara Kelly to celebrate Australia's bicentenary 1988. Each of the thimbles is housed in a glass domed plinth with the same lettering as the thimbles

#### Eileen Palmer - Ronaleen Crafts, Lenkalfoot, Ayrshire

Eileen's thimble creations were offered for sale thru The Thimble Guild in 2001.


Palmer's thimbles are pyrographed on maple – pale enough to show off her simple symbols. **Andrew Langford**, her neighbour, is the probable woodturner.

Her theme for her only set of thimbles is lucky charms, mascots, talismans from around the world. There is an accompanying motto lettered on the verso.





Merry Christmas Nollaig Chridheil TTG December 2000



CASTLE any name could be ordered

## Ron Palmer - Ayrshire 2007

I presume that Ron is related to Eileen Palmer? I have only found two of his thimbles offered for sale by TTG.



mahogany and maple in brick wall pattern TTG April 2007



mahogany and maple in brick wall pattern TTG June 2007

## Christine Philp - Isle of Skye 1986-1988

This was the first Scottish artist that I added to my collection. Not only were Philp's thimbles available for purchase thru The Thimble Guild in 1986-1988, they could also be found in tourist shops on Skye.

Christie was also a pyrographer – the thimble shape she chose were softly rounded and the thimble was often shaded, giving them a textured look.

The only marking in some of her thimbles is 'Made in Skye' pyrographed on the inner rim.













Chinese lettering for signs of the zodiac TTG March 1987

fishing boat TTG January 1987

Skye cottage













with additional colour

ISLE OF SKYE with Celtic symbols L: tippecanoe wood

**PEACE** R: with additional colour TTG March 1987



pond life TTG February 1987 b&w photo



Greek lettering for Aries



WITH LOVE with additional colour



Philp would pyrograph your name Nordick type design on sycamore TTG December 1986 b&w photo



Philp would pyrograph your anniversary Celtic design on sycamore TTG August 1987



Philp would pyrograph your home's name Nordick type design on sycamore TTG June 1987 b&w photo

### Norley Swanson (Highlands) 1987-1988

Norley's small output of handturned thimbles using different timbers, shows some of the Highlands' animals on his smooth, straight-sided thimbles. There are no maker's marks - we are dependent on The Thimble Guild's catalogues for the details below.





Blue tit



Bullfinch TTG August 1987



Fawn beech TTG December 1987



Harvest mice beech TTG February 1988



Kingfisher TTG July 1987



Otter sycamore TTG June 1988



Rabbit beech TTG May 1988



Red squirrel beech TTG April 1988



Robin elm TTG November 1987

#### **Trevor Warrington 1987-1989**

Warrington shows his turning skills - initially with smooth sided thimbles, with affixed small sterling silver objects. He also created shaped thimbles, which he pyrographed or handpainted. His thimbles are not marked and we are dependent on The Thimble Guild for the names of the timbers used.

The wood looks very tactile.

In two issues TTG named this craftsman as Warington. In some issues he is not always named as the maker.

His thimbles should not be confused with the thimbles by John Unwin, who also places small objects onto his wooden thimbles – those are silver-plated made by Roger Harrison, placed atop the apex.



Acorn-shaped oak sterling squirrel TTG March 1989



Cameo in sterling setting tulip wood maker not named TTG December 1988



Cottage pyrographed



pyrographed sycamore

maker named as Warington

Cottage



Cottage pyrographed and

handpainted



Cottage pyrographed and handpainted



Dolphin olive wood maker not named TTG June 1989



Harvest mouse mahogany mouse also available in 9ct gold maker not named TTG September 1987



pyrographed and handpainted sycamore red rose TTG October 1988



Bonnet sterling rose fabric blue band TTG August 1988



Hummingbird vew maker not named TTG December 1987



Owl oak TTG February 1989



Pagoda pyrographed sycamore maker named as Warington TTG March 1988



Squirrel London plane maker not named TTG November 1987

#### **Contributors**

Pawel Brzyski | Linda Heggs | Jean Taylor | Krystyna Zagajewska

This listing of Scottish wooden thimbles does not purport to be complete or accurate in all aspects. Rather it invites comment and contribution to add to our knowledge. My thanks to the contributors.

EMAIL thimbleselect@bigpond.com TO SHARE YOUR KNOWLEDGE

© Sue Gowan February 2023